## © CONTEC





\* Specifications, color and design of the products are subject to change without notice.

## Features

Opto-coupler isolated Output (supporting current sink output) This product has the opto-coupler isolated Output 8 channels (current sink output) whose response speed is 200µsec or less.

Internal circuit power supply (CPSN-DO-08BL only) The CPSN-DO-08BL's internal circuit has a built-in power supply, so no external circuit power supply is necessary.

Output circuits include zener diodes for surge voltage protection. Zener diodes are connected to the output circuits to protect against surge voltages.

The rated output is 35VDC, 500mA to the maximum per channel.

#### Easy installation and removal

This product can be installed in and removed from the CPU unit without any tools.

Adaptable to a wide range of temperature between -20 and  $+60^{\circ}$ C The product is capable of operating in the temperature between -20 and  $+60^{\circ}$ C. It can be installed in the various environments.

#### Equipped with the LED for an operation check

The product has the LED for an operation check, which helps you visually confirm the communication status of each interface.

#### No electrolytic capacitor

Without an electrolytic capacitor, which has a limited life, we are creating the product with a longer life.

## List of Options

| CPU unit<br>CPSN-MCB271-S1-041:                                                                                                     | Remote I/O Model CPU unit                                                         |
|-------------------------------------------------------------------------------------------------------------------------------------|-----------------------------------------------------------------------------------|
| CPSN-MCB271-1-041:                                                                                                                  | Remote I/O CPU unit LAN 2-channel model                                           |
| CPSN-PCB271-S1-041:                                                                                                                 | CODESYS Model CPU unit                                                            |
| DIN rail mounting power supply<br>CPS-PWD-30AW24-01: DIN rail mounting power supply 30[W]<br>Input: 100 - 240VAC, output: 24VDC 1.3 |                                                                                   |
| CPS-PWD-90AW24-01:                                                                                                                  | DIN rail mounting power supply 90[W]<br>Input: 100 - 240VAC, output: 24VDC 3.8 A) |

\* Visit the Contec website regarding information on the optional products.

This product is an expansion module that adds a digital output interface to the CPU unit of the CONPROSYS nano series.

CPSN-DO-08L has the opto-coupler isolated Output 8 channels (current sink output) whose response speed is 200µsec or less. This product can also be used with an external circuit power supply of 12 to 24 V.

CPSN-DO-08BL has the opto-coupler isolated Output 8 channels (current sink output) whose response speed is 200µsec or less. This product's internal circuit also has a built-in power supply, so no external circuit power supply is necessary.

- \* The contents in this document are subject to change without notice.
- \* Visit the CONTEC website to check the latest details in the document.
- \* The information in the data sheets is as of July 2022.

#### **Specifications** Function specifications Item CPSN-DO-08L CPSN-DO-08BL Output Opto-coupler Isolation Open Collector Output (Current Output type sink type) (negative logic) \*1 Isolation Opto-coupler Isolation Voltage Resistance AC1000Vrms AC500Vrms Output Voltage 35VDC (Max.) Output rating Output Current 500mA (Max.) Residual Voltage with Output ON 0.5V or less (Output current $\leq$ 50mA) Response time Within 200µsec Number of output signal channels 8 (shared common) LED DO0 - DO7 (Green) Common 2 pieces 3.81mm pitch 10-pin terminal Connector Applicable AWG28 - 16 External circuit power supply\*2 12 - 24VDC (±10%) Internal circuit power supply 12VDC 42mA (Max.) 5V 0.13A (Max.) Electricity consumption 3.3V 0.09A (Max.) 3.3V 0.09A (Max.) Physical dimensions (mm) 25.6 (W) x 52.6(D) x 84(H) (Not include projection) Weight 50a

\*1 Data "0" and "1" correspond to the Low and High levels, respectively.

\*2 The digital output circuit is equipped with a fuse for preventing overcurrent. Use a power supply that has overcurrent protection or a 300 W or higher power supply.

#### Installation Environment Requirements

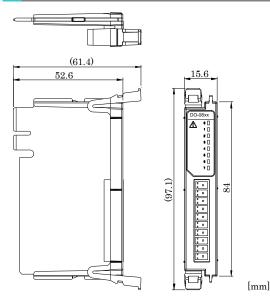
| Item                                 |                                     | CPSN-DO-08L                                                                                                                                                           | CPSN-DO-08BL            |
|--------------------------------------|-------------------------------------|-----------------------------------------------------------------------------------------------------------------------------------------------------------------------|-------------------------|
| Operating ambient<br>temperature *3  |                                     | -20 - +60°C (Wall installation at an angle of 0°)<br>-20°C to +55°C with a vertical installation at an angle of 90° to the<br>left/right or with a plane installation |                         |
| Operating a<br>humidity              | ambient                             | bient 10 - 90%RH (No condensation)                                                                                                                                    |                         |
| Non-operating ambient<br>temperature |                                     | -20 - +60°C                                                                                                                                                           |                         |
| Non-operating ambient<br>humidity    |                                     | 10 - 90%RH (No condensation)                                                                                                                                          |                         |
| Floating dust particles              |                                     | Not to be excessive                                                                                                                                                   |                         |
| Corrosive gases                      |                                     | None                                                                                                                                                                  |                         |
| Line-noise<br>resistance             | Line noise                          | Signal Line /±1kV (IEC61000-4-4 Level 3, EN61000-4-4 Level 3)                                                                                                         |                         |
|                                      | Static<br>electricity<br>resistance | Touch /±4kV (IEC61000-4-2 Level<br>Air /±8kV (IEC61000-4-2 Level 3,                                                                                                   |                         |
| Vibration<br>resistance              | Sweep<br>resistance                 | 10 - 57Hz *4/ semi-amplitude vibration 0.15mm, 57 - 150Hz/2.0G<br>40 minutes each in X, Y, and Z directions<br>(JIS C60068-2-6-compliant, IEC60068-2-6-compliant)     |                         |
| Impact resi                          | istance                             | 15G half-sine shock for 11ms in X,<br>(JIS C60068-2-27-compliant, IEC6                                                                                                |                         |
| Standard                             |                                     | VCCI Class A, FCC Class A,<br>CE Marking (EMC Directive Class A                                                                                                       | , RoHS Directive), UKCA |

\*3 Output current derating is required.

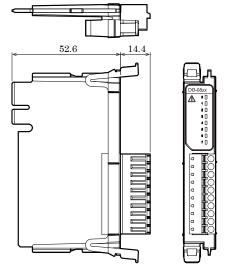
\*4 With the optional DIN rail fitting power supply : 10-55Hz (for details, see the specification of the optional power supply)

1

## **Physical Dimensions**



With the connector attached



[mm]

## **Packing List**

Product (One of the followings) [CPSN-DO-08L, CPSN-DO-08BL] ...1 10-pin power connector...1 Product Guide & Warranty Certificate ... 1 Serial Number Label ...1

## Name of each parts

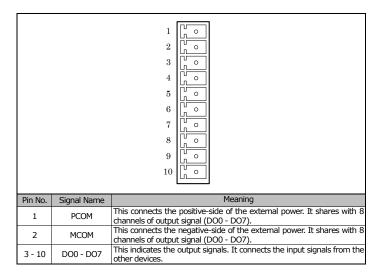


- (1) LED : Displays the digital output status.
- (2) Digital Output : Use the 10-pin connector, included in this package.

## Isolation Digital Output Connector

This product has 8 channels of digital output. Use the 10-pin connector, included in this package.

Connector type : DEGSON 15EDGKC-3.81-10P-13 (or equivalent)



## © CONTEC

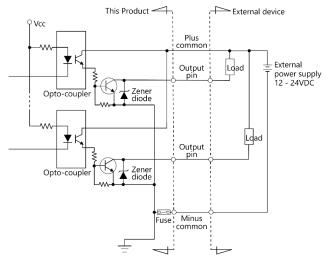
## **Digital Output**

The equivalent circuit of the digital output interface part is shown in the following figure.

Connect this interface to a device that is driven by current such as a relay or an LED. For the connection to the CPSN-DO-08L, an external power supply is required in order to supply the current. The turning ON/OFF of the device that is driven by current is controlled with a digital value.

The maximum rated output current is 500 mA per channel.

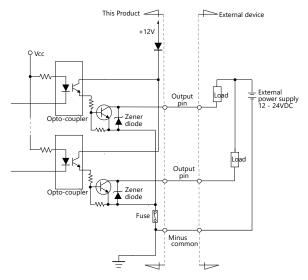
### Digital Output circuit (Current sink type) <CPSN-DO-08L >



### CAUTION

- When supplying power, all output will be OFF.

#### Digital Output circuit (Current sink type) <CPSN-DO-08BL >

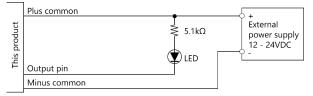


### CAUTION

- When supplying power, all output will be OFF.

## Example of connecting the product to LED

### < CPSN-DO-08L > (current sink type)



The corresponding LED will be lit up when you output  $``1^{\prime\prime}$  into the appropriate bit.

The corresponding LED will be turned off when you output  $``0^{\prime\prime}$  into the appropriate bit.

< CPSN-DO-08BL > (current sink type)

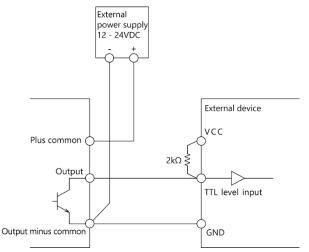


The corresponding LED will be lit up when you output  $``1^{\prime\prime}$  into the appropriate bit.

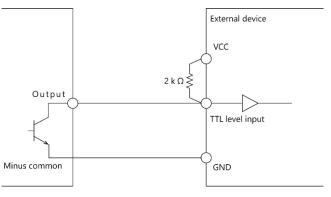
The corresponding LED will be turned off when you output  $``0^{\prime\prime}$  into the appropriate bit.

Example of connecting the product to TTL level input

Example connection of Output and TTL level input (Current sink type) < CPSN-DO-08L >



Example connection of Output and TTL level input (Current sink type) < CPSN-DO-08BL >

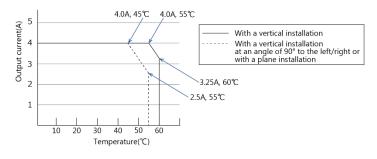


# © CONTEC

## Derating

The characteristic of derating by way of the output current is shown in the following figure.

Use this product within the derating range. Failing to do so may lead to malfunctions.



\_