CONPROSYS nano Series Analog Input Module

CPSN-AI-1208LIAnalog Input Module 24bit ADC

CPSN-AI-2408LI



- * The photograph is a CPSN- AI-1208LI.
- * Specifications, color and design of the products are subject to change without notice.

This product is an expansion I/O module that adds an analog input interface to the CPU unit of the CONPROSYS nano series.

The CPSN-AI-1208LI contains 12-bit resolution analog input.

The CPSN-AI-2408LI contains 24-bit resolution analog input.

One module can be used as single-ended voltage input with 8 channels, differential voltage input with 4 channels, or differential current input with 4 channels and the functions are switchable.

- * The contents in this document are subject to change without notice.
- * Visit the CONTEC website to check the latest details in the document.
- * The information in the data sheets is as of July 2022.

Features

Bus Isolated Analog Input

This product contains bus isolated analog voltage input and analog current input. As the analog input supports differential input, accurate measurement can be performed even when potential differences with the signal source occur.

Capable of supporting multiple input range and types.

With the CPSN-AI-1208LI, voltage input and current input is switchable in the switch setting of I/O module.

For voltage input, the input range and input type (single-ended input or differential input) can be switched by software command.

For current input, the differential input type is ± 20mA range.

With the CPSN-AI-2408LI, voltage input and current input are switchable in the switch setting of I/O module.

For voltage input, the input range and input type (single-ended input or differential input) can be switched by software command.

For current input, the differential input type is used and the input range is switchable.

Easy installation and removal

This product can be installed in and removed from the CPU unit without any tools.

Adaptable to a wide range of temperature between -20 and +60°C

The product is capable of operating in the temperature between -20 and $+60^{\circ}$ C. It can be installed in the various environments.

No electrolytic capacitor

Without an electrolytic capacitor, which has a limited life, we are creating the product with a longer life.

Digital Filter Within [available with the CPSN-AI-2408LI]

Slowing the speed of switching channels with software command removes high-frequency noises.

Moreover, 50/60Hz noises can be removed by setting to the power noise removal mode

Packing List

Product [CPSN- AI-1208LI or CPSN- AI-2408LI]...1 10-pin Connector...1 (attached to the product) Product Guide & Warranty Certificate...1 Serial Number Label...1

Specifications

Function specifications

Item		CPSN-AI-1208LI	CPSN-AI-2408LI	
Input type *1		Single-Ended Input or Differential Input (Set by software command)		
Input range	Voltage input *3	±10V, ±5V, ±2.5V, 0 - +10V (Set by software command) *1		
	Current *3	±20mA	±20mA, 0 - +20mA (Switch setting)	
Maximum input rating		At voltage input: ±15V At current input: ±24mA	At voltage input : ±20V At current input : ±24mA	
Input impedance		At voltage input : $1M\Omega$ or more (Power ON), $10k\Omega$ (Power OFF) At current input : 249Ω	At voltage input : $1M\Omega$ or more At current input : 249Ω	
Input channel		8ch (Single-Ended Input), 4ch (Differential Input) * Current input is supported for differential input only.		
Resolution		12-bit	24-bit	
Non-Linearity error *2		At voltage input: ±10LSB At current input: ±20LSB	At voltage input: 0.1%FS At current input: 0.2%FS (when 40msec)	
Channel switching rate		10μsec/ch	0.208msec - 319msec *4	
Conversion rate		Differ by the software		
Buffer memoi	ry	=		
Conversion start trigger		Software	Constant conversion	
Digital filter		-	Normal (High-frequency noise remova Power supply noise(50/60Hz) removal	
Isolation		Bus Isolation		
Voltage resistance		500VDC		
Connector		2 pieces 3.81mm pitch 10-pin terminal		
Applicable wire		AWG28 - 16		
LED		=	AlO - Al7 (Green)	
Electricity consumption		5V 0.21A (Max.) 3.3V 0.01A (Max.)	5V 0.14A (Max.) 3.3V 0.06A (Max.)	
Physical dimensions (mm)		15.6(W)×52.6(D)×84(H) (No projection included)		
Weight		50g		

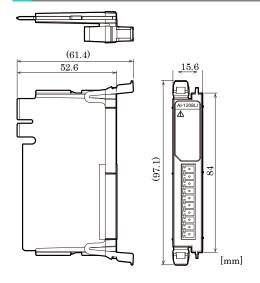
- *1 All the input channels can be switched together simultaneously.
- *2 The non-linearity error means an error of approximately 0.1% occurs over the maximum range at -20°C and 60°C ambient temperature.
- *3 Voltage input and current input are switchable in the switch setting of I/O module.
- *4 Switching rate can be set per channel.

Installation Environment Requirements

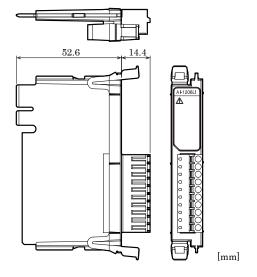
Item		Description		
Operating ambient temperature		-20 - +60°C (Wall installation at an angle of 0°) *1		
Operating ambient humidity		10 - 90%RH (No condensation)		
Non-operating temperature	ambient	-20 - +60°C		
Non-operating ambient humidity		10 - 90%RH (No condensation)		
Floating dust particles		Not to be excessive		
Corrosive gases		None		
Line-noise	Line noise	Signal Line /±1kV (IEC61000-4-4 Level 3, EN61000-4-4 Level 3)		
resistance	Static electricity resistance	Touch /±4kV (IEC61000-4-2 Level 2, EN61000-4-2 Level 2) Air /±8kV (IEC61000-4-2 Level 3, EN61000-4-2 Level 3)		
Vibration resistance	Sweep resistance	10 - 57Hz *2/semi-amplitude vibration 0.15mm, 57 - 150Hz/2.0G 40minutes each in X, Y, and Z directions (JIS C60068-2-6-compliant, IEC60068-2-6-compliant)		
Shock resistance		15G half-sine shock for 11ms in X, Y, and Z directions (JIS C 60068-2-27 -compliant, IEC 60068-2-27 -compliant)		
Standard		VCCI Class A, FCC Class A, CE Marking (EMC Directive Class A, RoHS Directive), UKCA		

- *1 -20°C to +50°C with a vertical installation at an angle of 90° to the left/right, -20°C to +55°C for the horizontal installation.
- *2 With the optional DIN rail fitting power supply: 10 55Hz (for details, see the User's Guide of the optional power supply).

Physical Dimensions



With the connector attached



List of Options

CPU unit

CPSN-MCB271-S1-041: Remote I/O CPU unit

CPSN-MCB271-1-041: Remote I/O CPU unit LAN 2-channel model

CPSN-PCB271-S1-041: CODESYS Modbus Master CPU unit

DIN rail mounting power supply

CPS-PWD-30AW24-01: DIN rail mounting power supply 30[W]

(Input: 100 - 240VAC, output: 24VDC 1.3 A)

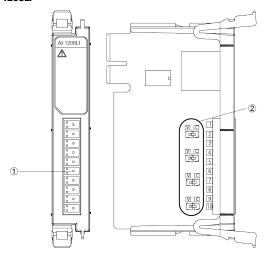
CPS-PWD-90AW24-01: Fitting power supply 90W

(Input: 100 - 240VAC, Output: 24VDC 3.8 A)

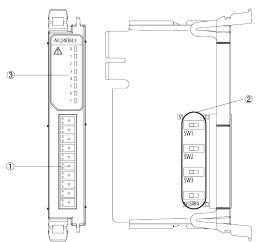
Visit the Contec website regarding information on the optional products.

Name of each parts

CPSN-AI-1208LI



CPSN-AI-2408LI

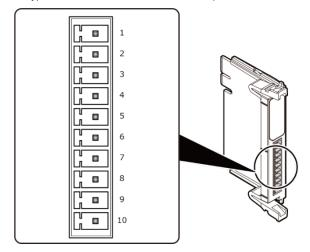


- (1) Interface Connector. Connector for analog input. Use the 10-pin connector, included in the package.
- (2) Switch: Use this to switch between "voltage input" and "current input".
- (3) Indicate the status of analog input.

Analog Input Connector

This product has 8 channels of analog input. Use the 10-pin connector included in the package to connect to external power.

Connector type: DEGSON 15EDGKC-3.81-10P-13 (or equivalent)



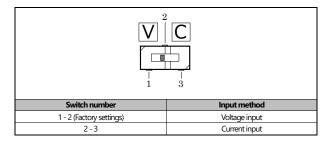
Single-Ended Input (Voltage)				Differential Input (Voltage, Current)		
Pin No.	Signal Name	Description	Pin No.	Signal Name	Description	
1	AI0	This indicates the analog input signals of AIO.	1	AI0(+)	This indicates the analog input signals of AIO (+)	
2	Al1	This indicates the analog input signals of Al1.	2	AI0(-)	This indicates the analog input signals of AIO (-)	
3	Al2	This indicates the analog input signals of AI2.	3	Al1(+)	This indicates the analog input signals of Al1 (+)	
4	Al3	This indicates the analog input signals of Al3	4	Al1(-)	This indicates the analog input signals of Al1 (-)	
5	AGND	This is an analog ground and shares channels of analog input signals.	5	AGND	This is an analog ground and shares channels of analog input signals.	
6	Al4	This indicates the analog input signals of AI4.	6	Al2(+)	This indicates the analog input signals of Al2 (+)	
7	AI5	This indicates the analog input signals of AI5.	7	Al2(-)	This indicates the analog input signals of Al2 (-)	
8	Al6	This indicates the analog input signals of AI6.	8	Al3(+)	This indicates the analog input signals of Al3 (+)	
9	AI7	This indicates the analog input signals of AI7.	9	AI3(-)	This indicates the analog input signals of AI3 (-)	
10	AGND	This is an analog ground and shares channels of analog input signals		AGND	This is an analog ground and shares channels of analog input signals.	

Switch

Use this to switch between "voltage input" and "current input".

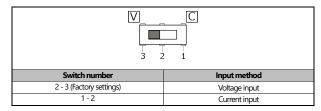
Factory settings of the CPSN-AI-1208LI are "1-2: Voltage input", and for the CPSN-AI-2408LI are "2-3: Voltage input".

CPSN-AI-1208LI



The switch settings for voltage input and current input should be the same for all channels. When current input is set, only differential input is available for the input type.

CPSN-AI-2408LI



For differential input, differing setting of voltage input and current input can be set per input channel. When single-ended input is set, voltage input should be set for switch setting in all channels.

LED Indicator

All of the LEDs are ON when single-ended input is set. The even-numbered LEDs light up and the odd-numbered LEDs go out when differential input is set. LEDs flash when voltage or current are input beyond the setting range.

The meaning of each LED is described below.

LED	Color	Display	Description
AI0 - AI7	Green	ON 🔲	Analog input normal
	Green	Flashing 🔲	Analog input error
	-	OFF 🔲	Differential input is set